

## Table of Contents

Spinning Components	
SpinBox Parts	
Additional Spare Parts	
Partial Modernization	
Tools and Accessories	
Recommended Spinning Accessories	
Warranty and Expected Service Life for Technology and Wear Parts	

SUESSEN – a Synonym for Competence in Open-E	nd	Partial Moderniza
Spinning	4	ShockAbsorber
Premium Parts	6	Thrust-Bearing Mode
		TrashChannel Moder
Spinning Components	7	Carbon-Fibre Rod Mo
<i>Pro</i> FiL Rotors	8	SE 9 Performance Ki
SOLIDRING and Opening Rollers	11	
Navels	17	Tools and Accesso
TwinDisc	19	Axial Rotor Position
Torque Stop	21_	Centring of Channel
Channel Plates	23	TwinDisc Maintenan
Fibre Channels	25	Thrust-Bearing Unit
Side Walls	26	Winding Head
Sliver Condensers	27	Special Tools
SpinBox Parts	29	Recommended Sp
Accessories for Opening-Roller Housing	30	Survey According to
Rotor Housings and Air Seals	31	Rotors
Oil Containers and Seals	33	SOLIDRING
Thrust-Bearing Seals	34	Navels
ProFiL Cartridge	34	Torque Stop
Brake Linings	35	
Couplings	35	Warranty and Exp
Cover Plates	37	for Technology an
Accessories SpinBox	37	•
Tension Pulleys	38	
Accessories SpinBox Cover	39	
Accessories Worm Gear Shaft	41	
Additional Spare Parts	43	
Winding Head	44	
Piecer Carriage, Coromat, DCU	52	
Machine Components	 55	

56

Trash Removal Belts

Side

	Side
Partial Modernization	57
ShockAbsorber	58
Thrust-Bearing Modernization with <i>Pro</i> FiL Cartridge	60
TrashChannel Modernization	62
Carbon-Fibre Rod Modernization	64
SE 9 Performance Kit	66
Tools and Accessories	69
Axial Rotor Position	70
Centring of Channel Plate	71
TwinDisc Maintenance	72
Thrust-Bearing Unit	73
Winding Head	74
Special Tools	75
Recommended Spinning Accessories	77
Survey According to Applications	78
Rotors	80
SOLIDRING	87
Navels	91
Torque Stop	94
Warranty and Expected Service Life	
for Technology and Wear Parts	95

## SUESSEN – a Synonym for Competence in Open-End Spinning

Since the early sixties of the 20th century, SUESSEN has been intensively engaged in Open-End rotor spinning. SUESSEN has repeatedly given important impetus to rotor spinning by continuous innovation.

In 1971, SUESSEN presented the OE SpinBox with TwinDisc bearing at the Paris ITMA. This new bearing made rotor speeds of up to 80 000 rpm possible for the first time, while just 40 000 rpm could be achieved with direct bearings. Today, the TwinDisc bearing enables speeds up to 160 000 rpm, compared with 110 000 rpm as maximum speed possible with direct bearings.

1973: first SUESSEN SpinBox in Schubert & Salzer RU11 machine.

At the Milan ITMA in 1975, SUESSEN showed the first automatic rotor spinning machine with the SE 6 SpinBox and the CleanCat and SpinCat robots for automatic cleaning and piecing-up. This development was responsible for the industrial breakthrough of rotor spinning.

Between 1975 and 1999 SUESSEN developed and produced the SpinBoxes SE 7, SE 8, SE 9 and SE 10 exclusively for Schlafhorst Autocoro. Owing to the technological and technical improvements in the course of these years, the SE 9 SpinBox finally allowed rotor speeds of up to 130 000 rpm.

1984: Introduction of the new SOLIDRING that offers significant advantages over the conventional wire clothing.

1995: Delivery of the two millionth SpinBox for Autocoro rotor spinning machines.

1998: Introduction of the SQ and SC-M SpinBox generation for modernizing existing SE 7 to SE 10 SpinBox designs.

2000: SUESSEN established the Premium Parts product line and got into the spare parts business by supplying original spare parts for the SE 7 to SE 10, SC and SQ SpinBox generations.

2001: SUESSEN developed the SC-S SpinBox for the SAVIO FlexiRotorS 3000/DuoSpinner rotor spinning machine.

2002: Market introduction of the SUESSEN SC-R SpinBox for the RIETER R40 rotor spinning machine.


2012: Market introduction of the SUESSEN S 60 SpinBox for the RIETER R60 rotor spinning machine.

2016: Market introduction of the SUESSEN S 66 SpinBox for the RIETER R66 rotor spinning machine.

To date, SUESSEN has manufactured and delivered over 3 million SpinBoxes.

Since the very start of the development, SUESSEN-WST have filed 284 patents in the rotor spinning sector.

With innovative SpinBox designs, the SpinBox automation and repeated new developments of high-end spinning accessories, SUESSEN has contributed to the current technical and technological state of rotor spinning.



**2021:** Market introduction of the SUESSEN S70 SpinBox for RIETER R70 rotor spinning machines. (1)

**2012:** Market introduction of the SUESSEN S60 SpinBox for RIETER R60 rotor spinning machines. Optimized in 2016 to S66. ①

**2002:** Market introduction of the SUESSEN SC-R SpinBox for RIETER R40 rotor spinning machines. 11

**2001:** Market introduction of the SUESSEN SC-S SpinBox for SAVIO rotor spinning machines.

**2000:** SUESSEN established the Premium Parts product line an got into the spare parts business.

**1998:** Introduction of the SQ and SC-S SpinBox generation for modernizing existing SE7 to SE10 SpinBox designs. 3 9

**1975 – 1999:** Market introduction of the SUESSEN SE7, SE8, SE9 and SE10 SpinBoxes exclusively for Schlafhorst Autocoro. **5 6 7** 

1984: Introduction of the new SOLIDRING. 4

**1975:** First automatic rotor spinning machine with SUESSENS SE6 SpinBox, CleanCat and SpinCat for automatic cleaning and piecing-up.

23

**1973:** First SUESSEN SpinBox in Schubert & Salzer RU11 machine.

**1971:** SUESSEN presented the first OE SpinBox with TwinDisc bearing. Compared to the direct bearing, the TwinDiscs were able to boost the rotor speed from 40 000 rpm up to 80 000 rpm. **1** 

#### **Premium Parts**

In the year 2000, the Premium Parts product line was launched, enabling SUESSEN to enter the spare parts business as Original Spare Part Supplier for SE 7 to 10, SC and SQ SpinBox generations.

SUESSEN developed and manufactured for over 20 years the SE 7, 8, 9 and 10 SpinBoxes exclusively for Schlafhorst Autocoro, as well as the corresponding spinning accessories. We are therefore right to say we are the original spare parts supplier, and nobody knows the SpinBox better than we do.

The product line Premium Parts not only stands for the Original SpinBox spare parts for types SE 7, 8, 9, 10, SC and SQ, as well as for for high-quality and innovative spinning accessories for these SpinBox types. We have made consequent use of our knowledge and experience, acquired with rotor SpinBoxes and modernization during almost 40 years, to extend our product portfolio successively by Premium Products "around the SpinBox" and for subsequent SpinBox generations.

The customer benefit is given first priority in our development work. All our efforts in development and production of our Premium Parts components are aiming at enabling the customers to draw optimum benefit from our products with respect to yarn quality, efficiency, power saving and service life.

Premium Parts is not just spare parts. Trying to help our customers to solve their problems, we have developed quite some innovative packages for partial modernization offering solutions to different problems. The packages can be installed in existing Schlafhorst Autocoro machines to improve their effiency, yarn quality and/or power saving. All packages for partial modernization have a very short payback period.

Please put your confidence in our long lasting experience and competence in rotor spinning and let us be your Premium supplier.







#### **ProFil Rotors**

In 2004, the outside contour of the SUESSEN rotors was optimized by FEM methods. So the stress in the ProFiL Rotors was reduced and mechanically and technologically possible speed could be increased. In addition, the energy consumption is lower owing to the reduced air friction by up to 14%.

Another positive result of the modified profile is the reduced moment of inertia. The braking and acceleration periods are shorter, brake pads will last longer and piecing-up is easier.

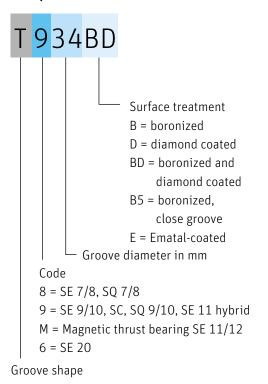
All rotor shafts are specially wear protected. Shaft ends are reinforced with ceramic inserts.

The proven inner geometry of the rotor is designed to obtain best yarn quality, low ends-down rates and easy piecing-up.

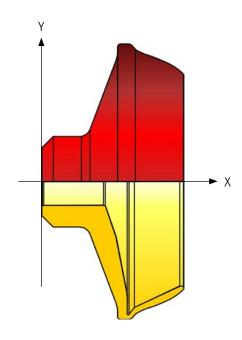
Precise manufacturing and dynamic balancing are responsible for a smooth running. The proven 2 µm diamond coating offers optimum results with regard to fibre orientation and the homogeneous sliding of the fibres into the rotor groove.

SUESSEN ProFil Rotors are available for all Autocoro Spin-Boxes SE 7 to SE 12 and for SUESSEN SpinBox SC and SQ, in various designs for different material and applications.

#### **Example for denomination**







# ProFiL Rotors Hybrid shaft 8.0 SE 7/8



Туре	Part No.
T 833 BD**	10141792
T 834 B**	10611603
T 834 B5**	10141853
T 834 BD**	10141691
T 837 B	10141868
T 837 BD	10141696
T 841 B	10141866
T 841 B5	10141862
T 841 BD	10141702
T 847 B	10141878
T 847 BD	10141708
TC 836 BD	10141715
TC 840 B	10541404
TC 840 BD	10141721
TC 846 BD	10141729
TC 856 BD	10141734
G 833 BD	10141739
G 836 B	10141879
G 836 BD	10141751

Туре	Part No.
G 840 B	10141883
G 840 BD	10141756
G 846 B	10141887
G 846 BD	10141767
U 833 BD	10141759
U 840 B	10141893
U 840 BD	10141777
U 846 B	10141898
U 846 BD	10141782
S 840 BD	10141844
S 846 B	10141840
S 846 BD	10141838
S 855 E	957.0975
S 856 BD	10142420
S 865 E	957.0993
V 835 BD***	10142048
V 848 BD***	10142042

ProFiL Rotors
Hybrid shaft 8.0
SE 9/10/11/12/
SC/SQ



Туре	Part No.
T 933 B5 **	10141976
T 933 BD**	10231843
T 934 B**	10611630
T 934 B5**	10142436
T 934 BD**	10141633
T 937 BD	10141652
T 941 B	10142440
T 941 B5	10142439
T 941 BD	10141653
T 947 B	10142443
T 947 B5	10142444
T 947 BD	10141656
T 957 BD	10141661
TQ 933 BD	11208589
TC 934 B	10708302
TC 934 BD	10142090
TC 936 B	10957965
TC 936 BD	10141969
TC 940 B	10661309
TC 940 BD	10141994
TC 946 BD	10141973
TC 956 BD	10141974
-	

Туре	Part No.
G 930 BD	10141984
G 931,5 BD	10233912
G 933 BD	10141989
G 936 BD	10141991
G 940 B	10142438
G 940 BD	10141992
G 946 BD	10141993
GSQ 931 BD**	10141986
K 931 B5	10141979
K 931 BD	10141977
U 933 BD	10142435
U 936 BD	10142007
U 940 B	10142092
U 940 BD	10142009
U 946 B	10142441
U 946 BD	10142010
S 940 BD	10141980
S 946 B	10142442
S 946 BD	10141978
S 956 BD	10141982
S 956 E	959.2243
V 936 BD***	10142013
V 940 BD***	10142015
V 948 BD***	10142019

<sup>\*\*</sup>Requires washer 1.5 mm (see page 18)

<sup>\*\*\*</sup>Requires washer 3 mm (see page 18)

#### ProFiL Rotors Magnetic shaft SE 11/12 (MRPS)



Type*	Part No.
T M33 B5**	10665207
T M33 BD**	10665209
T M34 B5**	10787260
T M34 BD**	10787341
T M34B**	10975298
T M37 BD	10787345
T M41 B	10787346
T M41 B5	10787347
T M41 BD	10787371
T M47 B	11086261
T M47 BD	10931015
TQ M33 BD	11156181
TC M34 BD	10961726
TC M36 BD	10787372
TC M40 BD	10787373
TC M46 BD	10787374
G M28 BD	10801054
G M30 BD	10787257
G M31 BD	10787258
G M33 BD	10787300

Type*	Part No.
G M36 BD	10787321
G M40 BD	11065660
G M46 BD	11065662
KT M28 BD	11009096
K M31 B5	11011673
K M31 BD	10997914
U M40 BD	10787375
U M46 BD	11201525
S M40 BD	10976898
S M46 B	11182323
S M46 BD	10998680

#### Rotors SE 20



Type*	Part No.
G 628 BD	11204051
G 630 BD	11203934
G 631 BD	11257227
G 633 BD	11210484
G 633 B	11284403
G 636 BD	11200860
G 636 B	11248852
G 640 BD	11203851
GL 628 BD	11246841
GL 631 BD	11247142
K 631 BD	11204048
T 633 BD**	11204149
T 634 BD**	11238003
T 636 BD	11204295
T 640 BD	11204463

11204529

11288706

T 646 BD

T 646 B

Type*	Part No
TT 636 BD	11246695
TT 640 BD	11247404
TT 646 BD	11247294
U 640 BD	11205095
U 646 BD	11205132
S 652 DN	11247684

<sup>\*</sup>Further rotor types available on demand

<sup>\*\*</sup>Requires washer 1.5 mm (see page 18)
\*\*\*Requires washer 3 mm (see page 18)

## SOLIDRING and Opening Rollers

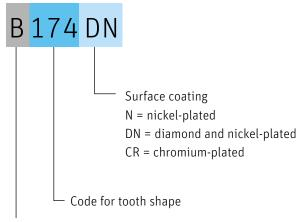
SUESSEN developed the SOLIDRING and was the first to introduce it into the market. The SOLIDRING opens the sliver, extracts trash and neps, separates and parallelizes the fibres. The SOLIDRING performance is responsible for the yarn quality.

SUESSEN SOLIDRINGS are ground tooth for tooth in hardened chromium steel, thus permitting closest possible manufacturing tolerances. In addition, this manufacturing technique guarantees the highest possible and homogeneous hardness from tooth tip to tooth ground. There is no gap as in a wire-tooth clothing. Compared with conventional saw-toothed wire clothing, SOLIDRINGS offer the following enormous technical and technological advantages:

- · considerably increased service life
- · better, deeper combing
- uniform fibre transportation
- · uniform fibre delivery to the fibre channel
- uniform yarn parameters over a long service life

SUESSEN SOLIDRINGS are available for all Autocoro SE 7 to SE 20, for SUESSEN modernization with Compact SpinBox SC and SQ, in various designs for different fibre materials and applications.

#### **Example for denomination**



Code for application

B = cotton + viscose

S = synthetics and blends






#### New CR coating for 100% cotton

As a result of the coating process, the relatively thick diamond layer, which is responsible for the excellent wear resistance, can only be applied on a slightly rounded tooth. The thin nickel layer, on the other hand, can be applied on a sharper tooth, which offers a much better opening work to the fibre beard, but unfortunately is rapidly worn.

In order to meet the demands of the market, a new type of coating had to be found which ensures long lifetime, despite of a very thin layer.

The new CR coating for applications with 100% cotton precisely fulfils these conditions. It combines the advantage of the N coating quality with the lifetime of the DN coating. Compared with the DN SOLIDRING, this results in better opening and fibre singularization, better trash extraction and lower ends-down rates and consequently in a better yarn quality with an identical lifetime of the SOLIDRING.



#### SOLIDRING S 43-3.6

The SOLIDRING with the S 43 tooth form has been specially developed for processing fine PES yarns. For years, customers have successfully used this SOLIDRING S 43 with the following advantages over the standard S 21 tooth form for such applications:

- almost no "merry-go-round" fibres, meaning the fibres are coming off better from the opening roller and get into the fibre channel
- consequently less imperfections in the yarn
- and less tendency to shedding, especially in the subsequent weaving process

Compared to standard tooth forms and speeds, the lifespan of the S 43 tooth form is reduced.

The nomination "3.6" simply defines the actual tooth pitch of 3.6 mm – this leads to 33% more teeth in the circumference compared to the former S 43 SOLIDRING.

Consequently, more teeth opening the same fibre beard (compared to the former S 43) causes less wear to the individual tooth of the S 43-3.6 SOLIDRING, resulting in a longer lifespan. Practical field tests proved a 20% to 25% increase in lifespan with the S 43-3.6 over the former S 43.



#### SOLIDRINGS SE 7/8/9/10/11/12/20/SC/SQ

SOLIDRING	Part No.
B 174 N	958.3894
B 174 DN	958.3895
B 174 CR	10232544
B 174-4.8 N	958.1044
B 174-4.8 DN	958.1046
B 187 DN	958.6803
B 20 N	958.6804
B 20 DN	958.5010
B 20 CR	10523556
S 21 N	957.9299
S 21 DN	957.9485
S 25 DN	959.5748
S 43-3.6 N	10414980
S 43-3.6 DN	10231503

Cup spring SE 7/8/9/10/11/12	Part No.
B 174 N	954.1943
B 174 DN	954.1944
B 174-4.8 N	958.6689
B 174-4.8 DN	958.6688
B 187 DN	956.2116
B 20 N	957.4542
B 20 DN	954.6124
S 21 N	957.4543
S 21 DN	954.1946
unlabelled	954.5429

Additional types available on demand

## Opening rollers

Opening roller SE 7/8	Part No.
B 174 N	10171050
B 174 DN	10171053
B 174-4.8 N	10171023
B 174-4.8 DN	10171022
B 187 DN	10170976
B 20 N	10171052
B 20 DN	10171029
S 21 N	10170975
S 21 DN	10171055

Opening roller SE 9	Part No.
B 174 N	10171415
B 174 DN	10171414
B 174-4.8 N	10171340
B 174-4.8 DN	10171319
B 187 DN	10171445
B 20 N	10171419
B 20 DN	10171418
S 21 N	10171341
S 21 DN	10171412
S 43-3.6 N	11041590

Opening roller SE 10	Part No.
B 174 N	958.6825
B 174 DN	958.6826
B 174-4.8 N	958.6868
B 174-4.8 DN	958.6869
B 187 DN	958.6827
B 20 N	958.6828
B 20 DN	958.6829
S 21 N	958.6830
S 21 DN	958.6831

Opening roller SQ	Part No.
B 174 DN	959.1398
B 174-4.8 N	958.2287
B 174-4.8 DN	958.2288
B 20 N	959.2391
B 20 DN	959.2906
S 21 N	957.9298
S 21 DN	957.9484

Opening roller SC	Part No.
B 174 N	958.0259
B 174 DN	958.0258
B 174-4.8 N	958.1043
B 174-4.8 DN	958.1045
B 187 DN	958.6874
B 20 DN	958.5011
S 21 N	957.9650
S 21 DN	957.8210

Opening roller bearing with SOLIDRING seat, without clamp ring	Part No.
SE 7/8/9	958.2567
SE 10/11/12/SQ	955.8427
SC	959.0073

Opening roller bearing, complete	Part No.
SE 7/8	958.2286
SE 9	958.2568
SE 10/11/12/SQ	955.4461
SC	959.0072

Additional types of opening rollers available on demand

## Additional components for opening roller










958.2286	958.2568	955.4461	959.0072
Opening roller bearing, complete	Opening roller bearing, complete	Opening roller bearing, complete with ventilation groove	Opening roller bearing, complete
SE 7/8	SE 9	SE 10/11/12/SQ	SC






953.5489	953.5488	
Clamping ring	Clamping ring	
SE 7/8	SE 9/10/11/12/SC/SQ	

## Flanges and locking screws









955.5974	957.0368	10957709	957.7350
Flanged wheel	Flanged wheel	Flanged wheel	Flanged wheel
SE 7/8/9	SE 10	SE 11/SE 12	SC/SQ









954.1910	10235002	10975976	953.5489
Clamping screw	Clamping screw	Clamping screw	Clamping ring
SE 7/8/9/10	SC/SQ	SE 11/12	SE 7/8



#### 953.5488

Clamping ring	
SE 9/10/11/12/20/SC/SQ	

#### **Navels**

#### Navels

The selection of rotor and navel has a considerable influence on the yarn character. The navel is responsible for yarn hairiness and spinning stability.

Notches and whirls mainly produce hairiness of different levels. Notches and surface structure are responsible for the spinning stability. The influence of the surface structure on spinning stability rises with increasing rotor speed. To achieve optimum results, different fibre raw materials require different surface structures.

Our standard navels have been conceived for applications which do not permit high take-off speeds. They are more economic in case of raw material with:

- a high percentage of short fibres
- · a high percentage of trash
- · a high micronaire

Our *Pro*FiL Navels on the other hand are perfect for applications with the corresponding fibre raw material enabling or requiring high take-off speeds.

SUESSEN Navels are available for all Autocoro-SpinBox types SE 7 to SE 20 and for SUESSEN SpinBox SC and SQ, in numerous designs for a variety of materials and applications.

#### ProFil Navels

At high take-off speeds, the influence of the ceramic surface of the navels on fibre damages is unquestioned. *Pro*FiL Navels are made of state-of-the-art ceramic composites guaranteeing a very smooth surface without pores and therefore minimize thermal damages to the fibres.

Another important parameter considering potential production increase is the navel geometry. The geometry of the *Pro*FiL Navels has been optimized especially in the yarn contact areas. So the *Pro*FiL Navels reduce the spinning tension level and allow in contrast to standard navels

- higher production speeds without affecting the yarn quality, nor causing more end-breaks at the higher spinning speeds,
- reduction of the ends-down rate and improved yarn quality at the original spinning speeds.

*Pro*FiL Navels allow highest possible yarn production speeds. The spinning speed can be increased by 5 to 12% without affecting the yarn quality or increasing the ends-down level.





#### SE 7/8/9

Туре	Part No.	Туре	Part No.
KN	958.6236	KN8R R4	11108616
KN R4	959.0651	KN8 2R4	11108615
KN4	11234124	KS	958.6352
ProFiL 4	11231576	<i>Pro</i> FiL S	11229104
KN3	11108576	KS R4	11169599
KN4 R4	11234214	KS 2R4	11168673
KN4 2R4	11234199	KS M	11233498
ProFiL 6	10495182	ProFiL SM	11257487
KN8	11108605	MIMA 1	11108652
KN8R	11108614	MIMA 2	10694114
KN8 R4	11108612		

#### SE 10/11/12/20/SC/SQ

Туре	Part No.	Туре	Part No.
KN	12267757	KN8R R4	11108794
KN R4	10231716	KN8 2R4	11108757
KN4	11135292	KN8R 2R4	11108790
ProFiL 4	11231663	KS	10231732
KN3	11108684	<i>Pro</i> FiL S	11135347
KN4 R4	11234259	KS R4	11169332
KN4 2R4	11234370	KS 2R4	11168709
ProFiL 6	11245937	KS M	11233532
KN8	11108752	<i>Pro</i> FiL SM	11257448
KN8R	11108754	MIMA 2	10231737
KN8 R4	11108756		









958.6351	10097649	10097650	10400808
Washer for navel 1.5 mm	Magnet washer for navel 1.5 mm	Magnet washer for navel 3.0 mm	Magnet washer for navel aluminium 1.5 mm
SE 7/8/9	SE 10/11/12/20/SC/SQ	SE 10/11/12/20/SC/SQ	SE 10/11/12/20/SC/SQ





















KN R4



KN3

KN4

KN4 F KN4 2

KN4 R4 KN4 2R4

KN8R

KN8 R4 KN8 2R4 KN8R R4 KN8R 2R4 KN8

















KS M

KS R4 KS 2R4

Mima 1

Mima 2

ProFiL 4

ProFiL 6

*Pro*FiL S

ProFiL SM

#### **TwinDisc**

In 1971, SUESSEN invented the first TwinDisc bearing for OE spinning machines. Owing to its vast experience with TwinDisc bearings, SUESSEN has developed the patented design with two cooling grooves, which considerably reduce the heat on the TwinDiscs even at highest rotor speeds (see Fig. 1). A reduced heat on the tires will increase the operating life substantially.

A multitude of tests have proved that the heat is dissipated from the tire by means of the cooling grooves. Heat dissipation through the body, as claimed by some other manufacturers, is irrelevant in practice.

The low weight of Original SUESSEN TwinDiscs reduces slippage when the rotor is started or stopped.

Polyurethane tires of SUESSEN TwinDiscs are manufactured by casting. The tires are very homogeneous and non-porous. Only cast tires have an optimum molecular cross-linking and offer excellent damping properties at a relatively high Shore hardness. The low flexing work of the tires ensures a long operating life and low energy consumption. In addition, cast tires have a high resistance against hydrolysis and are capable to carry high dynamic loads caused by the contact pressure and impacts of the rotor shaft. Problems as shown in Fig. 2 are prevented.

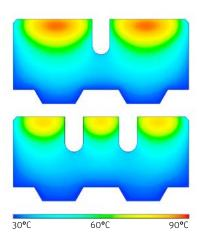


Fig. 1: SUESSEN TwinDisc, new standard: comparison of heating characteristics of tires with 1 or 2 cooling grooves respectively at identical rotor speed



Fig. 2: Hydrolysis on TwinDisc



The power consumption of TwinDisc bearings is not influenced by the shape of the revolving components, but considerably by the TwinDisc tires. In contrast with the discs of other manufacturers, the energy consumption of SUESSEN TwinDiscs is lower (see Fig. 3). Hence at a rotor speed of 120 000 rpm about 4.0 W per spinning position is saved compared to the competitors' discs.

#### Energy consumption of TwinDisc bearing unit

Load to contact roller suspension 21 N 180 36 33 150 30 Power consumption [Watt/Unit] 27 Power savings [Watt/Unit] 120 24 21 18 15 9 30 6 3 0 80 000 100 000 120 000 150 000 Rotor speed [1/min] SUESSEN Competitor Power savings TwinDisc TwinDisc

Fig. 3

#### **TwinDisc**

SE 7/SQ 7	Part No.
TwinDisc N with 2 cooling grooves	958.6839
TwinDisc R with 2 cooling grooves	958.6840

SE 8/SQ 8	Part No.
TwinDisc N with 2 cooling grooves	958.6841
TwinDisc R with 2 cooling grooves	958.6842
TwinDisc L with 2 cooling grooves	10586713
TwinDisc roll N	958.6835
TwinDisc roll R	958.6836
TwinDisc roll L	10913318
TwinDisc bearing	952.6058

SE 9/10/11/12/SQ 9/SC	Part No.
TwinDisc N with 2 cooling grooves	958.6843
TwinDisc R with 2 cooling grooves	958.6844
TwinDisc L with 2 cooling grooves	10447546
TwinDisc roll N	10403973
TwinDisc roll R	10589715
TwinDisc roll L	10492491
TwinDisc bearing	11084115

SE 7/8/9/10/11/12/SC/SQ	Part No.
ProFiL Reflector	10147672

#### ProFil Reflector

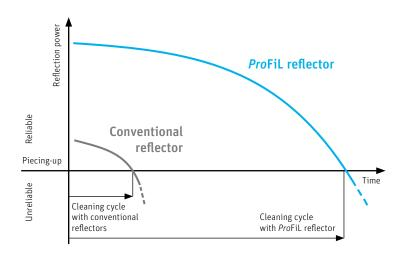
SUESSEN has developed a new reflector, the red *ProFiL* Reflector. Its reflective power is up to four times better than that of conventional reflectors, which results in much higher reliability of the piecing process over extended periods of time.

With the same degree of contamination, the speed detection is disturbed comparatively less often, resulting in better efficiency.



The red colour reduces so-called false signals, which are due to defects in the reflector disc (e.g. scratches), especially in the non-reflecting areas of the disc. As a result, the efficiency of the piecer carriage remains higher over longer periods of time. This has a direct positive effect on the machine efficiency.

Furthermore, cleaning intervals are extended up to four times and even more. Therefore, machine down time due to cleaning is significantly reduced. (See diagram)



## Torque Stop

SE 7/8/9/SC/SQ	Part No.
Torque Stop complete green TS 30-0-G	956.2114
Torque Stop complete red TS 30-3-R	956.2115
Torque Stop complete white TS 30-3-W	956.2762
Torque Stop complete black TS 30-3-S	956.2654
Torque Stop Clip green	957.5120
Torque Stop Clip red	957.5122
Torque Stop Clip white	957.5123
Torque Stop Clip black	957.5121
Take-off tube complete TS 30	956.3697
Take-off tube complete	no longer available
O-Ring	954.0948
Take-off tube complete TS 37	953.6435
O-ring for take-off tube TS 37	294.0113

SE 10	Part No.
Torque Stop complete green TS 30-0-G	958.6875
Torque Stop complete red TS 30-3-R	958.6876
Torque Stop complete white TS 30-3-W	958.6878
Torque Stop complete black TS 30-3-S	958.6877
Torque Stop Clip green	957.5120
Torque Stop Clip red	957.5122
Torque Stop Clip white	957.5123
Torque Stop Clip black	957.5121
Take-off tube complete	957.5332
0-ring	958.1005

SE 11/12/20	Part No.
Torque Stop green	10842001
Torque Stop red	10841990
Torque Stop white	10841984
Torque Stop black	10842002

SE 11/12	Part No.
Take-off tube complete	10976009













956.3697	953.6435	957.5332	10976009
Take-off tube complete	Take-off tube complete	Take-off tube complete	Take-off tube complete
TS 30	TS 37	SE 10	SE 11 – 12
SE 7/8/9/SC/SQ	SE 7/8/9/SC/SQ		







954.0948	294.0113	958.1005
O-Ring for take-off tube	O-Ring for take-off tube TS 37	O-Ring for take-off tube
SE 7/8/9/SC/SQ	SE 7/8/9/SC/SQ	SE 10 – 20





10232284	956.1089
Flange eye	Threaded pin
SE 7/8/9/10/11/12/20/SC/SQ	SE 7/8/9

## Channel Plates

Channel plate without valve lever		
SE 7/8/9	Part No.	
KP 31 F	958.6845	
KP 31 U	958.6847	
KP 33 F	958.6849	
KP 36	958.6851	
KP 40	958.6853	
KP 40 F	958.6855	
KP 46	958.6857	
KP 56	958.6859	

Channel plate with valve lever		
SE 7/8/9	Part No.	
KP 31 F	958.6846	
KP 31 U	958.6848	
KP 33 F	958.6850	
KP 36	958.6852	
KP 40	958.6854	
KP 40 F	958.6856	
KP 46	958.6858	
KP 56	958.6860	

Channel plate adapter	
SE 10	Part No.
28	957.7502
31	957.6225
36	957.6242
40	957.6228
46	957.8379
56	957.8463

SE 11/12/20	Part No.
28	10972606
31	10729134
36	10998640
40	10998652

Chann	el insert	
SC 1-I	M/SQ	Part No.
28		11085443
31		11085584
40	-	11085754
46		11085826

Channel insert with Speedpas		
SC 2-M/SQ	Part No.	
28	11113012	
31	11114880	
40	11120457	
46	11120610	









Channel plate with valve lever	Channel plate Adapter	Channel Insert	Adapter	
SE 7/8/9	SE 10	SC/SO	SE 11/12/20	





958.6832	957.6345	
Support plate	Support plate	
SE 10	SQ	

#### Accessories



954.1059	957.4679	957.6028	957.4678	
Sealing ring	Sealing ring	Sealing ring new	Sealing ring old	
SE 7/8/9/10	SE 10	SE 10	SE 10	



		05	EAT	
953.8601	953.9249	953.8600	Adhesive Elastosil E41,	
Leg spring	Valve lever complete	Sealing plate	90 ml tube	
SE 7/8/9/SC/SQ	SE 7/8/9/10/SQ	SE 7/8/9/10/SQ	SC/SQ	

SUESSEN recommend to use Adhesive Elastosil E41 for all sealing rings and to procure it locally, because it is declared as dangerous goods class 3.

## Fibre Channels









955.9408	958.6517	955.9407	958.6892
Fibre channel complete D-FG	Fibre channel complete U	Fibre channel complete D	Fibre channel complete
SE 9	SE 9	SE 9	SE 10







10384853	10427594	952.6756
Fibre channel complete	Fibre channel complete	Sealing ring fibre channel
SQ	SC	SE 7/8/9/10/SQ









954.8526	957.7507	957.7504	10975963
Sliding piece	Sliding piece	Sliding piece	Fibre channel seal
SE 7/8/9	SE 10	SQ	SE 11/12/20

## Side Walls









953.3832	955.9192	956.0205	955.9193
Side wall	Side wall D-FG	Side wall U	Side wall D
SE 7/8	SE 9	SE 9	SE 9



## 957.5171 Cover housing SE 10



10427240	
Cover housing	
SC 1 M/SQ B1	
10427425	
Cover housing	
SC 2 M/SQ B2	

#### Combination side walls/fibre channels/channel plates

SpinBox type	Side wall	Type	Fibre channel	Type	Channel plates with	ı valve lever
					KP 31 U	958.4848
			0544040		KP 36	958.6852
SE 8	953.3832		956.4818		KP 40	958.6854
					KP 46	958.6858
					KP 56	958.6860
					KP 31 F	958.6846
SE 9	955.9192	D-FG	955.9408	D-FG	KP 33 F	958.6850
3E 9	933.9192	D-FG	933.9400	D-FG	KP 40 F	958.6856
					KP 36 (optional)	958.6852
					KP 31 U	958.4848
					KP 36	958.6852
SE 9	956.0205	U	958.6517	U	KP 40	958.6854
					KP 46	958.6858
					KP 56	958.6860
					KP 31 U	958.4848
					KP 36	958.6852
SE 9	955.9193	D	955.9407	D	KP 40	958.6854
					KP 46	958.6858
					KP 56	958.6860
SE 10	957.5171		958.6892		Supporting plate SE 10	958.6832
SQ B 1	10427240		10384853		Support plate SQ	957.6345
SQ B 2	10427425		10384853		Support plate SQ	957.6345
SC 1M	10427240		10427594			
SC 2M	10427425		10427594			









955.9783	956.9069	957.7506	958.5813	
Sealing profile	Sealing profile	Sealing profile	Bushing for Bypass	
SE 9	SE 10	SC/SQ	SC/SQ	

## Sliver Condensers









958.6861	957.8353	959.0753	957.1850
Condenser	Condenser	Condenser	Sliver guide SC
SE 7/8/9	SE 10/SQ	SC	Diameter 14 mm

958.3425	
Sliver guide SC	
Diameter 10 mm	



SE 11-20


10963482
Condenser yellow
SE 11-20
10963483
Condenser
Coarse yarn

# SpinBox Parts



## Accessories for Opening-Roller Housing







## Rotor Housings and Air Seals









955.5125	957.2737	958.3403	958.9376
Rotor housing complete	Rotor housing complete	Rotor housing complete	Rotor housing complete
SE 8	SE 9/10	SQ 8	SQ 9
955.5124	957.2736	958.3404	958.9377
Rotor housing	Rotor housing	Rotor housing	Rotor housing
SE 8 SE 9/10		SQ 8	SQ 9







10153133	10965724	954.1034	
Rotor housing complete	Rotor housing complete	Bush rotor housing	
SC	SE 11/12	SE 9/12	

10964496	
Rotor housing	
SE 11/12	









953.3895	954.1036	958.0265	953.0738
Seal collar	Seal collar	Air seal	Sealing ring
SE 7/8/SQ 8	SE 9/10/11/12/SQ 9	SC	SE 7/8/9/10/11/12/SC/SQ





957.0631	953.3898
Rotor seal	Washer
SE 7/8/SQ 8	SE 7/8/SQ 8

## Oil Containers and Seals









953.8095	953.3767	954.0362	956.8196
Oil container	Oil container	Sealing ring	Sealing ring
SE 8	SE 9/10	SE 8	SE 9/10









10975978	956.2594	10966397	952.8511
Seal	Oil felt, saturated 24 pcs.	Oil felt, saturated 24 pcs.	Seal
SE 11	SE 8/9/10	SE 11	SE 8









952.8510	958.3463	957.0297	247.0382
Lid thrust bearing housing	Lid thrust bearing housing	Thrust bearing housing lid	Ball 12 mm
SE 8	SQ 8	SE 9/10/SC/SQ 9	SE 7/8/9/10/11 hybrid

957.4757				
Thrust boaring	ho			

Thrust bearing housing lid complete
SE 9/10/SC/SQ 9

## Thrust-Bearing Seals









954.1595	953.2873	956.1867	953.4408
Thrust-bearing seal	Sealing ring	Thrust-bearing seal	Sealing ring
SE 7/8	Thrust-bearing seal	SE 9/10	Thrust-bearing seal
	SE 7/8		SE 9/10









10976005	10998234	10480052	10455566
Thrust bearing seal	Sealing ring	Adjustment spindle	Adjustment spindle
SE 11	Thrust-bearing seal	SE 7/8/SQ 8	SE 9/10/SC/SQ 9
	SE 11/12		

## ProFiL Cartridge









10324794	10324795	10328152	10487815
ProFiL Cartridge	ProFiL Cartridge	Thrust-bearing modernization with ProFiL Cartridge	Thrust-bearing modernization with <i>Pro</i> FiL Cartridge
Packing unit 24 pcs.	Packing unit 24 pcs.	SE 8	SE 9/10/11 hybrid
SE 7/8/SQ 7/SQ 8	SE 9/10/11/12/SC/SQ 9		
			10582711

Thrust-bearing modernization with *Pro*FiL Cartridge

SE 11/12 magnetic

## Brake Linings









955.0132	10386594	953.9587	10258837
Brake pad	ProFiL Brake pad	Thin nut	Oval head screw M5x12
SE 8/SQ 8	SE 9/10/11/12/SC/SQ 9	SE 9/10/11/12/SC/SQ 9	

225.0088 Spring ring









955.4221	953.6213	954.1937	957.7527
Hang up part	Hang up ring	Roll	Brake spring reinforced
SE 9/10/11/12/SC/SQ 9	SE 9/10/11/12/SC/SQ 9	SE 9/10/11/12/SC/SQ 9	SE 9/10

## Couplings









956.4823	957.4767	10233063	959.0074
Coupling gear	Coupling gear	Coupling gear	Coupling gear
SE 7/8/9	SE 10	SC	SQ

## Couplings









958.6701	955.3332	10964831	957.6524
Worm gear	Worm gear for slub yarn device	Worm gear	Worm gear
SE 7/8/9/10/SQ	SE 7/8/9/10/SQ	SE 11	SC
958.6891	955.3289		10145483
Worm gear complete	Worm gear for slub yarn device complete		Worm gear complete
SE 7/8/9/10/SQ	SE 7/8/9/10/SQ	<u></u>	SC











10688971	955.0663	289.2718	10964399
Worm gear for slub yarn device, SC	Armature plate	Oval head screw	Armature plate, SE 11
	SE 7/8/9/10/SC/SQ		
10688960		10258843	10161149
Worm gear for slub yarn device complete, SC		Hexagon nut	Screw for plastic, SE 11
		SE 7/8/9/10/SC/SQ	









952.3024	958.6377	951.1986	952.7953
Coupling cone	Coupling cone	End cover	Washer
SE 7/8/9/10/11/12/20	SC/SQ	SE 7/8/9/10/SC/SQ	SE 7/8/9/10/SC/SQ

### Cover Plates









952.8839	955.8133	957.6367	11048238
Cover plate	Cover plate	Cover plate	End cover grey
SE 7/8	SE 9	SE 10	SC/SQ





10974174	10974176
Cover plate yellow	Cover plate black
SE 11	SE 11/12

# Accessories SpinBox









954.9855	954.9856	958.8494	957.9434
Guide sleeve	Transfer bushing	Cable duct	Adapter cable
SE 9/10/11/12/SC/SQ 9	SE 9/10/11/12/SC/SQ 9	SC	SC

# Tension Pulleys









954.1030	953.5569	954.8617	953.4403
Compensating piece	Compensating piece	Compensating piece	Pressure piece
blue 5 mm	red 5 mm	green 7 mm	SE 9/10/11/12/SC/SQ 9
SE 8/SQ 8	SE 9/10/11/12/SC/SQ 9	SE 9/10/11/12/SC/SQ 9	







952.7841	10558493	957.6280
Tension roller	Tension roller	Tension roller
SE 8 / SQ 8	SE 9 / 10 / 11 / 12 / SQ 9	SC









956.2460	954.5474	953.3765	10656672
Guide roller	Safety lever	Safety lever	Energy-saving flat spring
SE 9/10/11/12/SC/SQ 9	SE 8/SQ 8	SE 9/10/SC/SQ 9	SE 9

# Accessories SpinBox Cover









11084153	11070933	11084117	10756073
Press roller	Press roller with flange	Press roller without flange	Press roller with flange
SE 7/8/9/10	SC	SE 8/9/10	SE 7/8/9/10/SC/SQ









10969873	10783324	951.6947	958.0225	
Press roller	Press roller with support	Opener block	Opener block	
ACO 312-480	ACO 312-480	SE 7/8/9/10/SQ	SC	_









952.7751	953.2773	956.8274	956.4944
Bearing bushing left	Bearing bushing right	Bearing bushing left	Swivel pin
SE 8/9	SE 8/9/10	SE 10	SE 10









953.3146	955.2920	954.9246	10975966
Locking roll	Cover plate	Stud	Flap
SE 8	SE 9	SE 9	SE 11/12









10980541	953.8042	957.4389	10968791
Flap	Flat spring	Flat spring	Flat spring
SE 12	SE 9	SE 10	SE 11/12/20

### Accessories Worm Gear Shaft









10555539	10555562	958.4957	958.2096
Cover worm short	Cover worm long	Lid	Flange
SC	SC	SC	SE 7/8/9/10/SC





10119501	957.1506	
Bearing block left	Bearing block right	
SC	SC	



# Winding Head

### Driving rollers









958.5298	10778180	10778181	10966630
Driving roller	Driving roller SRK	Driving roller SRZ	Driving roller Optidrive
SRK to SRZ	- ACO 480	- ACO 480	SRZ - ACO 480
- ACO 480			

### Take-up rollers







282.0147	10311532	10965176	
Take-up roller hard	Cot hard	Сар	
- ACO 480	- ACO 480	- ACO 480	





10980570	10980567
Take-up roller hard	Cot hard
ACO 8	ACO 8

### Yarn guides and flange bearings







289.3862	10980543	247.1867
Yarn guide	Yarn guide	Flange bearing
- ACO 312	ACO 360, 480	- ACO 480

### Covers and lamps









282.0118	10966327	286.6366	10964445	
Signal lamp MFW	Signal lamp	Lamp	Push button	
ACO 240	ACO 288 - ACO 480	LC 24V 4W	- ACO 480	
		- ACO 24O		



### 10973297

Pressure spring	
- ACO 480	

### Housings









10964815	10979944	282.0009	10979945
Housing	Housing gray	Housing gray	Housing light blue
ACO 240	ACO 240	ACO 288-480	ACO 288-480









282.0229	10964343	282.0232	282.0139
Cover, light gray	Lid EFW	Knurled screw	Lever EFW
- ACO 480	ACO 288-480	- ACO 480	ACO 240-480

### Buttons, forcing levers and accessories









282.0115	282.0116	10966491	289.3980
Forcing lever MFW	Forcing lever MFW	Forcing lever	Ball socket ∅ 6
- ACO 240	- ACO 288	- ACO 288	- ACO 480







10964468	10973982	10964467
Spherical cap	Сар	Lift bow
- ACO 480	- ACO 288	- ACO 480

### Additional components









958.2618	289.3969	10964337	958.7953
Shock absorber	Dampening cylinder	Clamping plate	Retraction lever
SE 7/8/9/10	- ACO 480	- ACO 480	- ACO 480

10503703	
Shock absorber	
SE 11/12	









10957365	10964394	10964887	10972398
Eccenter bolt	Detention pawl	Roll	Guide piece
- ACO 480	- ACO 480	- ACO 480	- ACO 480



247.1878

Self-aligning ball bearing

- ACO 288









10957345	289.3911	10964498	10976006
Roll	Gearwheel	Grooved pin, plastic 3x32	Gearwheel two-piece
- ACO 480	- ACO 480	- ACO 480	- ACO 480

### Guide sheets and collecting trays









289.3977	282.0049	282.0207	289.3979
Guide sheet SRZ	Guide sheet SRK	Collecting tray MFW	Collecting tray EFW
ACO 240 - ACO 288	ACO 240 - ACO 288	- ACO 288	- ACO 288





289.3978	10965223
Driving belt	O-Ring
- ACO 480	- ACO 480

### Adapter plates







289.0932	10973979	10968059	
Grooved ball bearing	Protective disk	Screw M 5x10	
adapter plate - ACO 480	- ACO 480		









282.0320	289.4166	10957455	10957572	
Adapter plate SRZ	Adapter plate SRZ	Adapter plate slit SRZ	Adapter plate SRZ	
- ACO 288	- ACO 288	ACO 312, 360, 480	ACO 312, 360, 480	

### Springs









289.3993	289.3983	10973228	10973251	
Pressure spring	Pressure spring	Leg spring	Leg spring	
- ACO 480	- ACO 480	- ACO 480	- ACO 480	





# Piecer Carriage, Coromat, DCU

### Additional components cleaning head









958.5432	958.5431	294.0395	10973984
O-Ring holder	Intermediate piece	0-Ring 10x6.5	O-Ring
Piecer carriage/Coromat	Piecer carriage/Coromat	Piecer carriage/Coromat	DCU







289.4195	10964433	289.4063
Scraper	Scraper, steel	Scraper straight RK3
Piecer carriage/Coromat/DCU	Piecer carriage/Coromat/DCU	Piecer carriage/Coromat
		for rotors ≤ 34 mm







10969852	958.5303	958.5059
Plate	Locking spring	Brush
Piecer carriage/Coromat	Piecer carriage/Coromat/DCU	Piecer carriage/Coromat

### Other additional components









282.0437	958.5732	10964369	10964318
Thread laying roll	Thread laying roll small	Driving roll	Driving roll
Piecer carriage/Coromat	Piecer carriage/Coromat	SRZ, Piecer carriage	SRK, Piecer carriage





958.6296	958.8055
Yarn transport	Scissors
Piecer carriage	Piecer carriage/Coromat









10965152	10909028	958.8004	10964977	
Roll, 6000-2Z	Light barrier laser	Coupling cone	Coupling cone	
ACO 240, ACO 288, ACO 8		Piecer carriage	Coromat	









247.0390	10704728	959.2086	10964489
Deep-groove ball bearing 608-2RS	Deep-groove ball bearing 625-2ZC3	Support lever	Yarn guide bow
Piecer carriage	Piecer carriage/Coromat	Piecer carriage	Piecer carriage/Coromat







10964486	289.4115	10968933	
Slide ring	Bearing bushing	Motor DC 22 V	
Coromat	Piecer carriage/Coromat	Feeder arm	

# Machine Components





10968216	289.3582
Thermal printer paper	Coupling BSD-Omega
58 mm	ACO 240-288







10965094	10965008	10972444
Butterfly valve, doffer	Butterfly valve	Butterfly valve blue
- ACO 288	Piecer carriage	Coromat

### Trash Removal Belts

#### SE 8

Width [mm]	Length [mm]	Positions	Part No.
40	31.675	120	*
40	37.305	144	11153641
40	42.935	168	11151617
40	48.570	192	*
40	54.195	216	11153618



•			
Width [mm]	Length [mm]	Positions	Part No.
59	35.260	144	10980273
59	40.860	168	10980274
59	46.460	192	10980299
59	52.060	216	10980275
59	57.660	240	10980277
59	63.270	264	10980300
59	68.870	288	10846344



### SE 11/12


Width [mm]	Length [mm]	Positions	Part No.
115	46.682	192	11156021
115	52.269	216	11269940
115	57.857	240	*
115	63.444	264	11140852
115	69.031	288	10846343
115	74.619	312	10846341
115	80.207	336	*
115	85.793	360	10846345
115	91.380	384	*
115	96.968	408	10980278
115	102.555	432	*
115	108.143	456	*
115	113.730	480	10980280

<sup>\*</sup> Available on demand

### SE 20 ACO 8/9

Width [mm]	Length [mm]	Positions	Part No.
100	47.076	192	*
100	52.664	216	*
100	58.251	240	*
100	63.839	264	*
100	69.427	288	*
100	75.014	312	10980291
100	80.602	336	*
100	86.190	360	10980296
100	91.777	384	*
100	97.365	408	10980297
100	102.953	432	*
100	108.540	456	*
100	114.128	480	10980298
100	119.487	504	*
100	125.055	528	*
100	130.632	552	*
100	136.208	576	*
100	141.785	600	*

# Partial Modernization



### ShockAbsorber

Insufficient shock absorbing properties of the package cradle system is often the cause of oval package build-up. This has a particularly negative effect when synthetic and viscose fibres are processed, and at high delivery speeds.

An oval package build-up is associated with numerous side effects:

- "Bouncing" packages lead to irregular package density (see R.H. Fig. above).
- Packages with a high degree of bouncing are temporarily no longer driven – the yarn forms crinkles on the packages.
- Incorrect length measuring with diameter-related doffing
- Problems with the piecer carriage in finding the upper yarn layer – reduced machine efficiency
- Variable winding tensions and thus deterioration of yarn quality (yarn elongation)
- In case of low winding tension due to shock absorption unreliable functioning of mechanical yarn detectors
- Displaced yarn layers and inexact yarn traverse result in takeoff interruptions in subsequent processes (e.g. warping)

The SUESSEN ShockAbsorber cushions shocks with a wedge and a pressure spring, which is pressed exactly against the

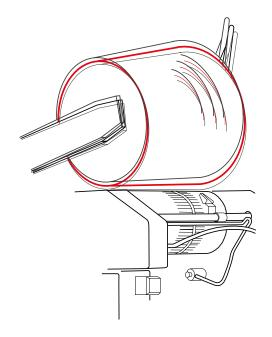
fixing arm of the package cradle. This ensures a uniform package build-up with constant winding tension and therefore eliminates all problems caused by oval package build-up.

### The SUESSEN ShockAbsorber offers the following additional benefits:

- Can be fitted quickly on the machine (within about 10 minutes) the winding unit need not be dismantled, the old hydraulic shock absorber may remain in the winding unit.
- Functions absolutely free from play
- · Does not require any oil
- · Does not require any maintenance
- It can be retrofitted either to complete machines or just to individual winding heads.
- Due to the higher machine efficiency the ShockAbsorber has a very short payback period.

The SUESSEN ShockAbsorber is available for all Autocoro machines with SE 7 to SE 12 SpinBox.





Part No.	Description	SpinBox type	Positions
958.2618	ShockAbsorber	SE 7/8/9/10	1
959.5814	ShockAbsorber	SE 7/8/9/10	120
959.4792	ShockAbsorber	SE 7/8/9/10	144
958.7472	ShockAbsorber	SE 7/8/9/10	168
958.7473	ShockAbsorber	SE 7/8/9/10	192
958.6314	ShockAbsorber	SE 7/8/9/10	216
958.9470	ShockAbsorber	SE 7/8/9/10	240
10144709	ShockAbsorber	SE 7/8/9/10	288
10503703	ShockAbsorber	SE 11 / 12	1
10588191	ShockAbsorber	SE 11/12	144
available on demand	ShockAbsorber	SE 11/12	168
available on demand	ShockAbsorber	SE 11/12	192
available on demand	ShockAbsorber	SE 11/12	216
available on demand	ShockAbsorber	SE 11/12	240
available on demand	ShockAbsorber	SE 11/12	288
available on demand	ShockAbsorber	SE 11/12	312
available on demand	ShockAbsorber	SE 11/12	360

### Spare parts ShockAbsorber









958.2618	958.4584	289.3779	958.6259	
ShockAbsorber	Cover auxiliary shaft	Pressure spring	Wedge	
SE 7/8/9/10	SE 7/8/9/10/11/12/SC/S0			

10503703	
ShockAbsorber	
SE 11/12	

# Thrust-Bearing Modernization with *ProFil* Cartridge

The SUESSEN *ProFil* Cartridge is a rotor bearing without oil emission.

This device avoids the disadvantages of the oil-lubricated thrust ball bearing like oil emission within the SpinBox, blockage of rotors due to oil-contaminated fly, high cleaning and maintenance costs by short maintenance intervals.


The advantages of the ProFiL Cartridge like:

- maintenance-free operation
- avoiding of oil leakages and emission of oil mist within the SpinBox, therefore substantial increase of cleaning intervals, which can at least be doubled
- definitely reduced cleaning costs
- no blockage of rotors due to oil-contaminated fly with consequential damages
- no oil changes at the thrust bearing
- clean feed roller drives providing constant driving torques
- accurate axial support of the rotor with steel ball

ensure a short payback period of the conversion.

The package comprises the following components:

- ProFiL Cartridge
- new or reworked TwinDisc bearing unit, including new brake pads, connecting ring and connecting piece
- · special setting screw.



The new bearing unit can be easily fitted, just the axial rotor position must be adjusted. Only rotors with ceramic pin ensure the function of the *ProFiL* Cartridge.

A complete replacement of the TwinDisc bearing unit is not imperative. The existing unit can be reworked. Please contact us, if you are interested.

The SUESSEN *ProFiL* Cartridge is available for SpinBoxes SE 7/8/9/10/11/12/SC/SQ.





Comparison of bearing with ProFiL Cartridge (left) with oil-lubricated bearing (right) after 8 weeks of application spinning 100 % cotton, Ne 24 at 120 000 rpm on the same machine

Part No.	Description	SpinBox type
10328152	Thrust Bearing modernization with ProFiL Cartridge	SE 8
10487815	Thrust Bearing modernization with <i>Pro</i> FiL Cartridge	SE 9/10/11 hybrid
10582711	Thrust Bearing modernization with ProFiL Cartridge	SE 11/12 magnetic

Part No.	Description	SpinBox type
959.2194	Thrust Bearing modernization with ProFiL Cartridge and TwinDisc	SE 8
958.6398	Thrust Bearing modernization with ProFiL Cartridge and TwinDisc	SE 9/10/11 hybrid

### Spare parts thrust bearing modernization









10324794	10324795	10328152	10487815
ProFiL Cartridge	ProFiL Cartridge	Thrust-bearing modernization with <i>Pro</i> FiL Cartridge	Thrust-bearing modernization with <i>Pro</i> FiL Cartridge
Packing unit 24 pcs.	Packing unit 24 pcs.	SE 8	SE 9/10/11 hybrid
SE 7/8/SQ 7/SQ 8	SE 9/10/11/12/SC/SQ 9		
			10582711

Thrust-bearing modernization with *ProFiL* Cartridge
SE 11/12 magnetic

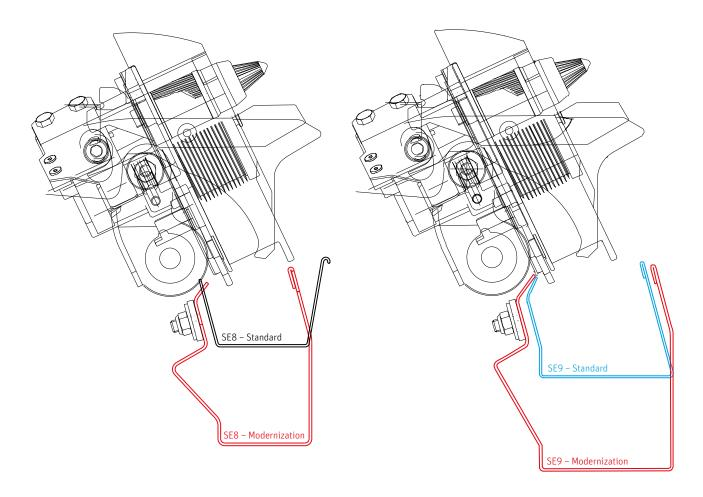
### TrashChannel Modernization

On machines with a high degree of trash extraction, the standard trash removal system is often not sufficient. Due to the narrow dimensions of the standard trash channel, the already extracted trash gets into air turbulences. When it re-enters the SpinBox, it contaminates the spinning unit causing yarn-clearer cuts and yarn breaks. Furthermore, the basically parallel walls of the standard trash channel support the formation of the so-called "lint-rolls", which worsen the a.m. contamination of the spinning units.

The trash channel of the Premium Parts TrashChannel modernization has an increased depth – known from the SUESSEN SweepCat system – ensuring a safe removal of the extracted trash out of the range of air turbulences. The bend of the back wall prevents the formation of any lint-rolls, so that the contamination of the spinning units is reduced and results in:

- up to 25% less yarn-clearer cuts
- up to 50% less end-breaks
- up to 4% increase in machine efficiency

Considering these results, the pay-back period is up to one year only for most applications.



In fact, the only component to be replaced is the trash channel. The complete drive system of the trash conveyor belts is reused as well as the conveyor belts themselves. Consequently maintenance, settings and spare parts of the trash removal system remain the same. This is very comfortable for your spare parts stock and the maintenance personnel.

The TrashChannel modernization Package is available for SpinBox SE 8/9 on ACO Standard to 288 (SE 10 on demand).

Part No.	Description	SpinBox type	Positions
available on demand	TrashChannel modernization	SE 8/SQ 8	144
available on demand	TrashChannel modernization	SE 8/SQ 8	168
11043778	TrashChannel modernization	SE 8/SQ 8	192
11043854	TrashChannel modernization	SE 8/SQ 8	216
available on demand	TrashChannel modernization	SE 8/SQ 8	240
available on demand	TrashChannel modernization	SE 9/SQ 9	144
10738849	TrashChannel modernization	SE 9/SQ 9	168
10571081	TrashChannel modernization	SE 9/SQ 9	192
10738846	TrashChannel modernization	SE 9/SQ 9	216
10523591	TrashChannel modernization	SE 9/SQ 9	240
10595655	TrashChannel modernization	SE 9/SQ 9	264
10454589	TrashChannel modernization	SE 9/SQ 9	288



### Carbon-Fibre Rod Modernization

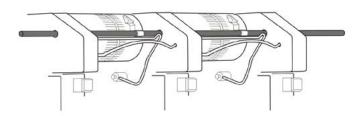
The performance of rotor spinning machines is often limited by the physical characteristics of the yarn-guide rod as well as of the central gear (traverse gear located in the headstock). The limiting factors are, in particular, gear load and deformation (extension/upsetting) of the traverse rod.

Employing a carbon-fibre rod can lead to increased performance in rotor spinning machines, without changing the existing drive components. (See table 1)

The carbon-fibre rod is made of a high-performance material 5 times lighter than steel and with equal stability characteristics. Stress reduction in the traverse gear is about 50%.

The carbon-fibre rod is available for SRK and SRZ traverse gearing up to ACO 240.





	ACO-Take up speed original machine						SUESSEN Carbo	n-Fibre Rod
			Steel rod with roller Steel rod with plain bearings bearings		Steel-coat with rolle	ed CFRP rod r bearing	Central traverse gear	
Spinning positions	SRZ	SRK	SRZ	SRK	SRZ	SRK	SRZ	SRK
288	-	-	142	112	172	142	-	-
264	-	-	152	122	172	142	-	-
240	-	-	162	132	182	152	200	180
216	132	112	172	142	182	152	210	190
192	142	112	182	152	192	162	220	202
	for cross-w	ound angle 30°	at 35° min	us 12 m/min us 18 m/min us 24 m/min			for crosswound angle 30°	at 33° x 0,91 at 35° x 0,86 at 39° x 0,77

Table 1

Part No.	Description	ACO type	Positions
10324284	Carbon-Fibre Rod Modernization	- ACO 240	168
10324286	Carbon-Fibre Rod Modernization	- ACO 240	192
10284771	Carbon-Fibre Rod Modernization	- ACO 240	216
10324287	Carbon-Fibre Rod Modernization	- ACO 240	240

### Spare parts CFK yarn guide rod









10213467	958.5413	10284776	282.0018	
Guide	Coupling	Coupling	Holder	
Yarn-guide rod	Yarn-guide rod	Yarn-guide rod		



958.0386
Yarn-guide rod
2808 mm
958.0983
Yarn-guide rod
3040 mm

### SE 9 Performance Kit

Plenty of Autocoro SE 9 machines are still in industrial use for various yarn applications. Especially for these machines SUESSEN has tied a package to improve the performance of the machines with regard to:

- · reduce the energy consumption
- reduce the down time and labor during a maintenance
- increase the lapse of time between maintenance work
- and increase lifespan of individual components.

#### The Performance Kit contains:

- the EC bearing unit with the ProFiL Cartridge
- ProFiL Rotor Brake Pads
- reinforced brake spring
- and a new flat spring for the contact roller suspension



### Increase life-span for brake-pads

The new TwinDisc bearing unit is equipped with a so-called reinforced brake spring. This new spring transmits 20% more force to the brake assembly, which results in a shorter stop time of the rotors (see Fig. 1). The wear for the specific num-

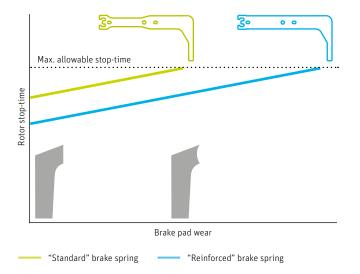


Fig. 1

ber of brake actions is the same, but the increased brake force permits to use the same brake pad for 50% more the number of braking events. Meaning, the brake pads can be worn down further without degrading their performance.

The Performance Kit for Autocoro SE 9 machines reduces the power consumption of the TwinDisc bearing unit on average by 19% along with the benefits of extended cleaning cycles, less down time during cleaning and more lifespan for the brake pads. This package does not require any service technician of the supplier and can be easily installed by the technicians of the spinning mill. The savings of energy and down time add up to a payback period within one year.

Naturally, the components of the SE 9 Performance Kit are also available separately.

### Reduced down time

Another substantial benefit of the Performance Kit is the reduction of the down time during a cleaning cycle. The *ProFiL* Cartridge is an already known grease cartridge which eliminates any oil mist released to the bearing unit. Accordingly fluff and dust do not adhere to the TwinDisc bearing unit as in the case of standard oil-thrust bearings. Fluff and dust simply fall onto the belly pans and can be easily removed; customers' practical experience proves that, due to this advantage, the down time during a cleaning cycle is significantly reduced by at least 25%. The installation of the EC bearing unit only requires the standard adjustment for axial positioning of the rotor at the first assembly.

# Extended lapse of time for maintenance

Since the fluff and dust do not adhere to the TwinDisc bearing unit, the necessary cleaning cycles are extended considerably. Most customers report that they could extend the cleaning cycles by at least 50%.

### Reduced energy consumption

The actually consumed power of the SE 9 TwinDisc bearing unit varies, conforming to the rotor speed, between 75 W at 100 000 rpm and 115 W at 135 000 rpm (see grey line in Fig. 2). For a 288 unit machine at say 120 000 rotor rpm this means a total power consumption of about 97 W/unit  $\hat{=}$  28 kWh – only for the TwinDisc drive.

### **Energy consumption of TwinDisc bearing unit** with different Leaf Springs

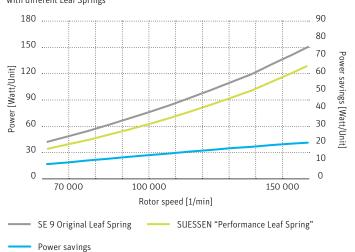


Fig. 2



The new flat spring of the Performance Kit reduces the load to the contact roller suspension and thereby achieves energy savings up to 18% to 20% (depending on the rotor speed – see lightgreen line in Fig. 2).

This results in about 16 W/unit = 4.6 kWh less power consumption for the same a.m. example machine (see ligh blue line in Fig. 2).

The assembly of the new flat spring does not require any new setting to the spring bracket, thus it can be easily mounted in the spinning mill.

### SE 9 Performance Kit

Part No.	Description	SpinBox type
10733020	Performance Kit complete	SE 9

### Spare parts SE 9 performance kit



10487815	10386594	10656672	957.7527
Thrust-bearing modernization with <i>Pro</i> FiL Cartridge	<i>Pro</i> FiL Brake pad	Energy-saving flat spring	Brake spring reinforced
SE 9/10/11 hybrid	SE 9/10/11/12/SC/SQ 9	SE 9	SE 9/10

# Tools and Accessories



### **Axial Rotor Position**









951.5217	957.8242	954.0589	954.1399
Scanning caliber complete	Scanning caliber complete	Setting gauge	Setting gauge
SE 7/8/9/10/11/12	SC/SQ	SE 7/8	SE 9

289.0496	289.0496	
Dial gauge	e Dial gauge	
	'	
954.2004	957.8241	
954.2004 Scanning caliber	957.8241 Scanning caliber	



957.2358	959.1420	954.0590	11016766
Setting gauge	Setting gauge	Setting sleeve	Setting gauge magnet
SE 10/SE 11 (hybrid)/SC/SQ	SQ 7/8	SE 7/8/SQ 7/8	SE 11-12

# Centring of Channel Plate



954.1133	954.1406	954.1134	957.5227
Centring gauge	Centring gauge	Centring cone	Centring cone
SE 7/8/SQ 7/8	SE 9/10/SQ 9	SE 7/8/9	SE 10/SQ



957.6469

Setting gauge for opening unit

SE 7/8/9/10/SC/SQ

Grease gun

### TwinDisc Maintenance



T : D:			
TwinDisc lubricating device	Base plate	TwinDisc fitting tool	
complete	Lubricating device	complete	
SE 7/8/9/10/11/12/SC/SQ	SE 7/8/9/10/11/12/SC/SQ	SE 7/8/9/10/11/12/SC/SQ	

954.3635	954.3636	10670979	956.9273	
Distance disk	Distance disk	Distance disk for	Pressure piece	
SE 8/SQ 8	SE 9/10/11/12/SC/SQ	convex TwinDisc	SE 7/SQ 7	
		SE 9/10/11/12		

956.9274	956.9275	954.3649	
Pressure piece	Pressure piece	Stud	
SE 8/SQ 8	SE 9/10/11/12/SC/SQ 9	SE 7/8/9/10/11/12/SC/SQ	

Bush

### Thrust-Bearing Unit









954.1997	958.4661	955.2286	954.7588
Setting gauge 8.0	Setting gauge 8.3	Wedge for brake spring	Adjusting device brake
SE 9-12/SC/SQ	SE 9-12	SE 9/10/SC/SQ 9	SE 9/10/SC/SQ
for hybrid bearing	for magnetic bearing		









956.5830	954.0591	954.0592	953.9200
Mounting device	Tool oil container	Little hook for reflector	Centring gauge for thrust bearing housing
TwinDisc thrust bearing unit	SE 7/8/9/10/SC/SQ	SE 7/8/9/10/SC/SQ	SE 7/8/SQ 7/8

### Winding Head







958.6145	959.1302	958.4595
Setting gauge for yarn guide	Fitting pliers	Assembly mandrel
SE 7/8/9/10/11/12/SC/SQ	Carbon-fibre traverse rod	SUESSEN ShockAbsorber
	SE 9/10/SC/SQ	

### **Special Tools**



10231133	10555212	954.1394	954.3648
Clamping device for opening roller	Vacuum gauge complete	Mounting tool Torque Stop	Tool for navel
SE 8/9/10/11/12/SC/SQ		SE 9/10/SC/SQ	SE 7/8/9

**10554477** Hose









957.5688	959.3086	958.3503	10266390
Mounting tool for navel	Mounting tool Bypass SC/SQ	Tool for locking lever	Mounting tool for opening roller
SE 10/11/12/SC/SQ		SC/SQ	SC/SQ



958.5741	954.0593	954.1995
Rotor for adjustment	Key for press roller suspension	Eccentric key
Piecer carriage	SE 7/8/9/10/11/12/SC/SQ	SE 9/10/11/12/SC/SQ 9
SE 9/10/SC/S0 9		

### Special Tools







957.9940	957.8310	289.4162
Installation device tangential belt rotor	Clamping mechanism	Tool for feed
SE 7/8/9/10/11/12/SC/SQ	for installation device tangential belt rotor	SE 7/8/9/10/11/12/SC/SQ
	SE 7/8/9/10/11/12/SC/SQ	
957.9959		
Belt		







958.5050	959.2435	959.2437	
Tool clearer SC	Flanged bolt SQ	Draw-off screw SQ	




Press with supporting plate



289.4203	959.2525
Press	Supporting plate complete
959.2439	

### Recommended Spinning Accessories



### Survey According to Applications

The selection of spinning components mainly depends on the application and the fibre material to be processed. The specially required yarn characteristics can be optimized by certain variants.

The following charts show the generally used spinning components for different fibre materials and applications. They can be further specified as a result of the more detailed descriptions in the chapters to follow.

### Cotton

		Knitting yarn	Weaving yarn standard	Denim yarn
Spinning component		Туре		
Rotor		G GSQ S	T K	TC U S
SOLIDRING		B 174 B 20	B 174 B 20	B 174
	High speed	ProFiL 6 ProFiL SM	ProFiL S ProFiL 6 ProFiL SM	ProFiL S
Navel	Normal speed	KN4 KN8 KS M KS R4 KS 2R4 KN4 R4 KN4 R4	KS KN4 KN8 KS M	KS KN KN3 KN4
Torque Stop		Clip white Clip black	Clip white Clip red	Clip green

### Blends like PES/cotton

		Knitting yarn	Weaving yarn standard	Denim yarn
Spinning component		Туре		
Rotor		G S	Т	TC U S
SOLIDRING		S 21 S 25	S 21	S 21 S 25
	High speed	ProFiL 6	MIMA 2	ProFiL 4
Navel	Normal speed	ProFiL 4	MIMA 1	KN3 KN4
Torque Stop		Clip white Clip red	Clip white Clip red	Clip green

### Regenerates

		Knitting yarn	Weaving yarn standard	Denim yarn
Spinning comp	onent	Туре		
Rotor		TC S	T TC	TC U S
SOLIDRING		S 21 S 25	S 21 S 25	S 21 S 25
	High speed			
Navel	Normal speed	KN4 KN8 KS M KS R4 KS 2R4 KN4 R4 KN4 2R4 KN8 R4	KS KN4 KN8 KS M	KS KN KN3 KN4
Torque Stop		Clip white	Clip white	Clip white Clip green

### Viscose

		Knitting yarn	Weaving yarn standard
Spinning comp	onent	Туре	
Rotor		T T and K with B5 G	T T and K with B5 K
SOLIDRING		B 174 B 187	B 174 B 187
Navel	High speed	ProFiL 4	ProFiL 4 MIMA 2 ProFiL S
	Normal speed	ProFiL 4	<i>Pro</i> FiL 4 <i>Pro</i> FiL SM
Torque Stop		Clip white Clip red	Clip red Clip green

### Polyester/acrylic

		Knitting yarn	Weaving yarn standard	Denim yarn
Spinning comp	onent	Туре		
Rotor		G S	T TC	TC U S V
SOLIDRING		S 21 S 25 S 43-3,6	S 21 S 25 S 43-3,6	S 21 S 25
Namel	High speed	ProFiL 6	MIMA 2	MIMA 2
Navel	Normal speed	ProFiL 4	MIMA 1	MIMA 1
Torque Stop		Clip red Clip green	Clip red Clip green	Clip red Clip green

### Rotors

### Rotor characteristics

Potor Tuno	Characteristics	Knitting yarn	Weaving yarn standard	Denim yarn	Cotton	Blends like PES/cotton	Regenerated fibres	Viscose	PES/PAC
Rotor Type  T	universally applicable     good yarn values     for smooth yarns     no tendency to random point-like contamination of the rotor groove     less moiré faults     compact yarn     high yarn strength	0	•	0	•	•	•	•	•
T and K with B5	<ul> <li>preferably Ne 20 and finer</li> <li>compact yarn</li> <li>for smooth yarns</li> </ul>	•	•					•	
TC	preferably Ne 10 and coarser for denim yarns in case of regenerates also for knitting and weaving yarns high-bulk yarns other coarse yarns good yarn values good spinning stability no tendency to random point-like contamination of the rotor groove, less moiré faults compact yarns better effect in case of fancy yarn equipment	0	0	•	•	•	•		•
G	<ul> <li>universally applicable</li> <li>very good spinning stability</li> <li>for bulky yarns</li> <li>tendency to random point-like contamination of the rotor groove</li> <li>increased tendency to moiré faults</li> <li>clean cotton</li> <li>synthetic fibres</li> </ul>	•			•	•		•	•

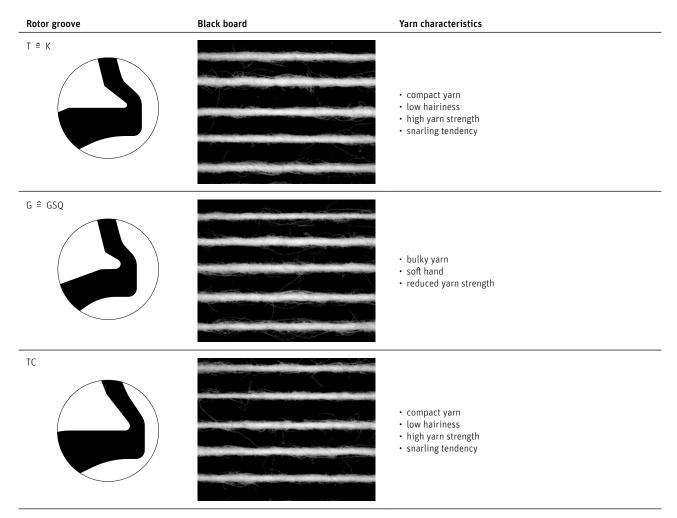
 $<sup>\</sup>bullet$  = recommended

O = possible

Rotor Type	Characteristics	Knitting yarn	Weaving yarn standard	Denim yarn	Cotton	Blends like PES/cotton	Regenerated fibres	Viscose	PES/PAC
GSQ	<ul> <li>preferably Ne 16 and finer</li> <li>very good spinning stability</li> <li>better yarn strength (versus G)</li> <li>for bulky yarns</li> <li>tendency to random point-like contamination of the rotor groove</li> <li>tendency to moiré faults</li> <li>clean cotton</li> </ul>	•			•				
K	<ul> <li>preferably Ne 20 and finer</li> <li>good yarn values</li> <li>for smooth yarns</li> <li>less moiré faults</li> </ul>	0	•		•			•	
U	<ul> <li>preferably Ne 10 and coarser</li> <li>high yarn bulk</li> <li>relatively irregular yarn</li> <li>low snarling tendency</li> </ul>			•	•	•	•		•
S	<ul> <li>for coarse yarn counts</li> <li>high yarn bulk</li> <li>for highly contaminated material</li> <li>low snarling tendency</li> <li>raised yarns</li> </ul>	•		•	•	•	•		•
V	<ul> <li>particularly suitable for synthetic fibres</li> <li>good resistance to fibre shifting for yarns made of PAC or PES</li> </ul>			•					•

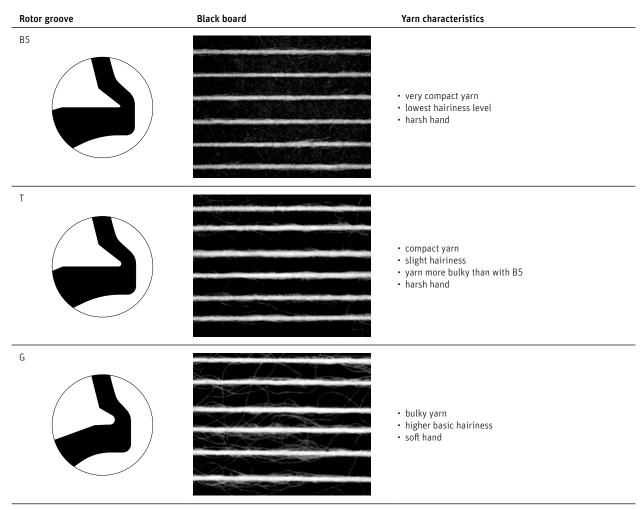
<sup>• =</sup> recommended O = possible

### Yarn characteristics



Influence of rotor groove on yarn characteristic, example 100% cotton Ne 10

### Rotor groove Black board - irregular yarn - tenacity lower than with T and TC - low tendency towards snarling - irregular yarn - tenacity lower than with T and TC - low tendency towards snarling - irregular yarn - corkscrew structure - yarn slightly more compact than with U



Influence of rotor groove on yarn characteristic, example 100% viscose Ne 20

### Coatings

### B = Boronized

High wear protection, slightly lower yarn values, easy cleaning even of sticky material

BD= Boronized and diamond-coated

High wear protection with best yarn values

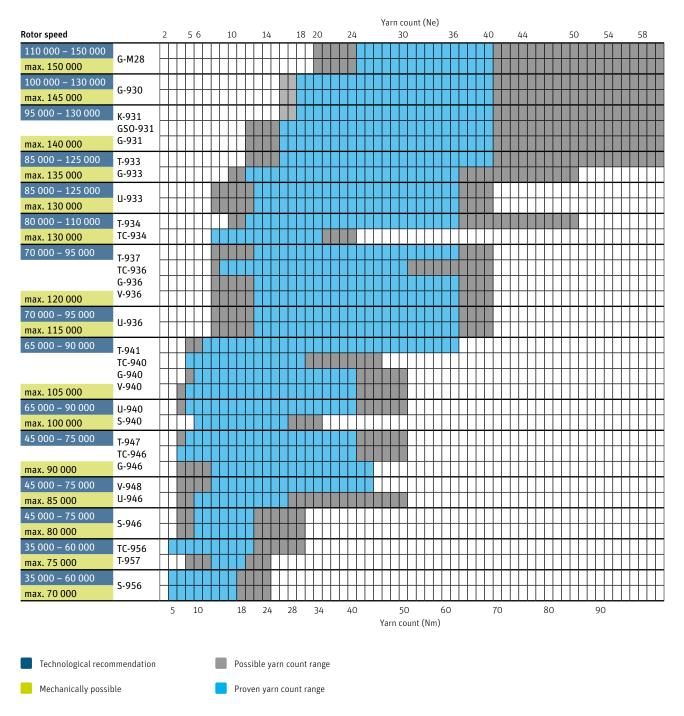
B5 = Boronized, narrow groove

For 100% viscose only, high wear protection, good yarn values, easy cleaning

### E = Ematal-coated

Special coating for rotor plates of aluminium, yarn characteristics comparable with boronized rotors

### Rotor speed and yarn counts



### Rotors/channel plates/channel plate adapters/channel inserts/adapters

Channel plate SE 7/8/9		KP 31 F KP 31 U	KP 33 F KP 36		KP 40 KP 40 F	KP 46	KP 56
Channel plate adapter SE 10	28	31		36	40	46	56
Channel Insert SC/SQ	28	31			40	46	
Adapter SE 11 – 20	28	31		36	40		
Rotor Ø							
28	•						
30	0	•					
31.5	0	•					
33		•	•				
34		•	•				
36		0	•	•			
37		0	•	•			
40			0	0	•		
41			0	0	•		
46					0	•	
47					0	•	
48					0	•	
56						0	•
65						0	•

<sup>• =</sup> recommended O = possible

### **SOLIDRING**

### **SOLIDRING** characteristics

SOLIDRING type and tooth shape	Characteristics	Knitting yarn	Weaving yarn standard	Denim yarn	Cotton	Blends like PES/cotton	Regenerates	Viscose	PES/PAC
B 174									
	<ul> <li>Aggressive sickle shape</li> <li>Intensive opening action</li> <li>Very good fibre separation</li> <li>Good wear properties of the teeth</li> <li>High trash extraction</li> <li>Not suitable for man-made fibres</li> </ul>	•	•	•	•			•	
B 174-4,8									
	<ul> <li>Aggressive sickle shape with extended tooth pitch</li> <li>Opening action more gentle than with B 174</li> <li>Highly suitable for blends of cotton/linen</li> <li>Good fibre release into fibre channel</li> <li>Not suitable for man-made fibres</li> </ul>	•	•	•	•				
B 187									
	<ul> <li>Highly aggressive sickle shape</li> <li>Intensive opening action</li> <li>Preferrably for fine yarn counts</li> <li>29 tex, &gt; Nm 34, &gt; Ne 20</li> <li>Not suitable for man-made fibres</li> </ul>	•	•					•	
B 20									
	<ul> <li>Aggressive straight tooth</li> <li>Intensive opening action</li> <li>Bad wear properties of the teeth</li> <li>High trash extraction</li> <li>Not suitable for man-made fibres</li> <li>Preferrably for fine yarn counts</li> <li>29 tex, &gt; Nm 34, &gt; Ne 20</li> </ul>	•	•		•				

ullet = recommended

O = possible

### **SOLIDRING** characteristics

SOLIDRING type and tooth shape S 21	Characteristics	Knitting yarn	Weaving yarn standard	Denim yarn	Cotton	Blends like PES/cotton	Regenerates	Viscose	PES/PAC
	<ul> <li>Slightly aggressive straight tooth</li> <li>Gentle opening action for man-made fibres</li> <li>Good fibre release into fibre channel</li> </ul>	•	•	•		•	•		•
\$ 25	<ul> <li>Unaggressive tooth shape</li> <li>For very coarse yarn counts with large mass of fibres</li> <li>Gentle opening action</li> <li>Very good fibre release into fibre channel</li> <li>No tendency towards merry-go-round fibres</li> <li>No tendency towards lapping</li> <li>Supports short, non-reproducible yarn effects</li> </ul>	•		•		•	•		•
\$ 43-3,6	<ul> <li>Slightly aggressive, straight, short tooth</li> <li>Gentle opening action</li> <li>Very good fibre release into fibre channel</li> <li>No tendency towards merry-go-round fibres</li> <li>No tendency towards lapping</li> <li>Almost no dust</li> <li>For high-end yarns</li> </ul>	•	•						•

### Material/SOLIDRING type/speed

Material	SOLIDRING type	Speed 1/min
	B 174	7 000 – 8 000
Cotton	B 174 – 4.8	7 800 – 8 600
	B 20	7 000 – 8 000
Degenerates	S 21	7 500 – 9 000
Regenerates	S 25	7 500 – 9 000
Viscose	B 174	7 000 – 8 500
Viscose	B 187	7 000 – 8 000
	S 21	7 500 – 9 000
PES/PAC	S 25	7 500 – 9 000
	S 43 - 3.6	8 000 – 9 000
Dlands like DEC/setten	S 21	7 500 – 9 000
Blends like PES/cotton	S 25	7 500 – 9 000

### Coating

### N coating:

Nickel coating mainly serves as anti-corrosive and does not provide much wear protection due to the reduced surface hardness.

To minimize punctiform wear, the nickel layer must be as thin as possible. The technological advantage of the thin layer is a sharp opening roller tooth providing better fibre opening and separation. Trash extraction is also better, as well as the yarn quality with lower ends-down rate especially in the fine count range.

Due to the low hardness of nickel, the guaranteed service life of nickel coated SOLIDRINGS is limited.

### DN coating:

The nickel-diamond coating offers long-term wear protection resulting from the significantly increased hardness compared with pure nickel coating. The nickel-diamond coating is 5 times thicker than nickel coating and consequently the opening roller teeth are rounder. In the fine count range in particular this can result in minor technological disadvantages in yarn quality and trash extraction.

The guaranteed service life for DN-coated SOLIDINGS is longer.

### CR coating:

To meet the demands of the market, a new coating type was developed that guarantees a long service life despite of very thin layers of coating. The new chromium coating fulfils these conditions perfectly for the processing of 100% cotton. It combines the sharp teeth of nickel coating with the service life of DN coating. This results in better yarn quality at longer service life. The coating offers only low protection against corrosion.

### **Navels**

Navels have an important influence on yarn hairiness and spinning stability. The interaction of navel geometry, surface structure and notches is essential for yarn hairiness and spinning stability. Whirl inserts mainly influence yarn hairiness.

The following illustrations show the influence of different navels to short and long hairiness in knitting and weaving applications.

For comparison, yarns of 100% cotton were spun with various navels under identical spinning conditions.

The red lines represent short hairs up to 3 mm (Hairs S1/2), while the blue-dotted lines represent long hairs over 3 mm (Hairs S3). The illustrations sort the navels from smooth, compact yarn to bulky and hairy yarn. So they offer an orientation for choosing navels, if customers want to change the yarn character to one direction or the other.

### Knitting yarn

Yarn characteristic by navel type

Weaving yarn using the example of 100% cotton

In knitwear applications, a soft hand of the knitwear, bulky yarns and high covering properties are preferred. Depending on the fibre material long hairs can produce undesirable pilling effects.

## High take-off speed ProFil. 6 ProFil. 5M Normal take-off speed KN4 KN8 KS M KS R4 KN8 R4 KS R4 KN8 R4 KS R4 KN8 R4 KN8 R4 KS R4 KN8 R4 KN8

### Weaving yarn

In weaving applications, a high work capacity is desired which is mainly achieved with smooth and compact yarns. On air-jet looms the ratio of weft insertion is improved if yarns with a higher degree of short hairs are used.

# The characteristic by navel type Weaving yarn using the example of 100% cotton Hairs S1/S2 — Hairs S3 High take-off speed ProFil S ProFil S Hairs S1/S2 — Hairs S3

### **Navels**

### ProFiL Navels applications

### **Cotton diagram**

In knitwear applications the hand of a fabric is an important attribute. The hairiness level has a direct influence on this attribute. At the "normal" speed level, the KS M navel provides increased short hairiness (up to 3 mm) while the other navels also increase the amount of longer hairs (longer than 3 mm). *ProFiL* 6 navels also increase the amount of short hairs (up to 3 mm) and support in addition a good spinning stability at high speed levels.

In weaving applications long hairs in particular disturb the downstream processes. If smooth yarns are required, the spiral navels KS and *Pro*FiL S are preferably used. A higher percentage of short hairs improves for example the efficiency of air jet looms. The KS M and the *Pro*FiL SM navels provide these required short hairs.

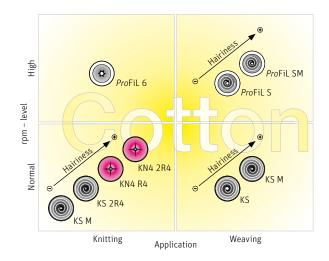
### PES and PES/Cotton diagram

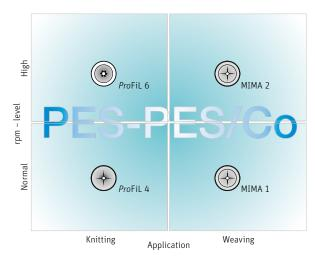
In knitwear applications the *Pro*FiL Navels minimize the thermal damage to the PES fibres, due to the smooth surface. While the *Pro*FiL 4 navel permits spinning at normal speed, the *Pro*FiL 6 navel minimizes thermal damages at high speeds owing to its smaller support area. The resulting hairiness of both navel types still provides a good hand of the knitwear.

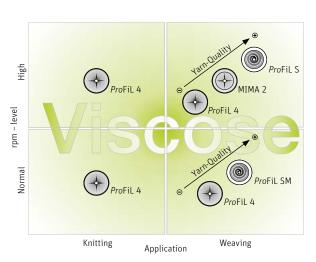
The MIMA navels have been developed for weaving applications with 100% PES. Their material and contour are particularly suitable for processing 100% PES. They stand out for a reduced risk of thermal damages, but allow higher rotor speeds. They still provide the best results in weaving applications.

### Viscose diagram

The speed range and application of the *ProFiL* 4 navel is universal. The *ProFiL* 4 performs with any viscose fibre type at a very low end-break level with good yarn quality parameters. In weaving applications other navels produce better yarn parameters, but a slight increase in end-breaks is observed.







### Torque Stop

		Knitting yarn > Ne 20	Knitting yarn < Ne 20	Weaving yarn > Ne 16	Weaving yarn < Ne 16	Rotor < 33 mm or low yarn twist
Torque Stop type	Properties	<u> </u>	×	>	<u> </u>	
Clip green	<ul> <li>Smooth Torque Stop</li> <li>No additional twist-retaining effect</li> <li>S3 hairiness not influenced</li> <li>Application: flat yarns with warp twist</li> </ul>			0	•	
Clip red	<ul> <li>Torque Stop with 3 soft twist-retaining ribs</li> <li>Increased twist-retaining effect</li> <li>S3 hairiness slightly increased</li> <li>Reduced ends-down and possible reduction of twist coefficient</li> </ul>		•	•	0	
Clip white	<ul> <li>Torque Stop with 3 sharp twist-retaining ribs</li> <li>Intensified twist-retaining effect</li> <li>Increased S3 hairiness</li> <li>Reduced ends-down and possible reduction of twist coefficient</li> </ul>	•	•	•	0	•
Clip black	<ul> <li>Torque Stop with 3 aggressive, sharp twist-retaining ribs</li> <li>High twist-retaining effect</li> <li>S3 hairiness strongly increased</li> <li>Reduced ends-down and possible reduction of twist coefficient</li> </ul>	0				•
TS 37	<ul> <li>Intensified twist-retaining effect</li> <li>Comparable with white Torque Stop</li> <li>Increased hairiness</li> <li>Tendency to clogging</li> </ul>	0				0

<sup>• =</sup> recommended O = possible

### Warranty and Expected Service Life for Technology and Wear Parts



### General remarks:

- Careful handling and maintenance of the listed spinning components and wear parts is taken for granted
- Premature wear of the spinning components, depending on the fibre material processed, is no reason of complaint
- All information on warranty and expected service life are not applicable, if very sandy or bleached cotton, delustered or spun-dyed fibres are processed
- The expected service life depends on material throughput, trash degree and fibre quality
- In cases, which fall within the period of warranty, SUESSEN will be prepared to accept proportional responsibility for the service life not reached

### 1) Rotors

Туре	Fibre type	Warranty	Expected service life
Steel rotor B (boronized)	All	15 000 h	30 000 h
Steel rotor D (diamond-coated)	All	8 000 h	18 000 h
Steel rotor BD (boronized and diamond-coated)	All	15 000 h	30 000 h
Steel rotor B5 (boronized)	CV	1 500 kg	3 000 – 4 000 kg

### 2) Navels/Torque Stops

Туре	Fibre type	Warranty	Expected service life
	Cotton	20 000 h	40 000 h
	Cotton/PES blends	20 000 h	40 000 h
Navels with ceramic insert	PES, CV	16 000 h	30 000 h
	PAN	12 000 h	20 000 h
Torque Stop		20 000 h	40 000 h

### 3) SOLIDRING

Туре	Fibre type	Warranty	Expected service life
SOLIDRINGS without diamond-coating (1)			
B 174-4.8 N		4 500 kg or 9 000 h	15 000 to 20 000 h
B174 N	Cotton	4 500 kg or 9 000 h	15 000 to 20 000 h
B 20 N		4 000 kg or 8 000 h	15 000 h
S 21 N	PAN, PES, CV	1 000 kg or 2 500 h	5 000 h
S 43-3.6 N	PES	1 000 kg or 2 500 h	5 000 h
SOLIDRINGS with diamond-coating			
B 174-4.8 DN B174 DN	Cotton	9 500 kg or 20 000 h	20 000 to 30 000 h
3 20 DN 3 187 DN	PAN, CV	4 500 kg or 10 000 h	15 000 to 20 000 h
S 43-3.6 DN	PES	2 500 kg or 6 000 h	10 000 h
	Cotton	10 000 kg or 20 000 h	30 000 h
S 21 DN S 25 DN	Cotton/PES blends	7 000 kg or 15 000 h	25 000 h
223011	PAN, PES, CV	4 500 kg or 10 000 h	20 000 h
SOLIDRINGS with chromium-coating (2)			
B 20 CR B 174 CR	Cotton	9 500 kg or 20 000 h	30 000 to 40 000 h

### Remarks:

<sup>(1)</sup> No guarantee is given for spinning Denim yarns or very dirty cotton. In such case, diamond-coated SOLIDRINGS are recommended.

<sup>(2)</sup> Damages due to corrosion excluded

### 4) Wear parts

	Warranty	Expected service life
SE 7/SE 8	18 000 h (3)	24 000 to 30 000 h
SE 9 – 12/SC/SQ 9*	21 500 h (3)	24 000 to 40 000 h
* rotor speeds above 130 000 rpm	21 500 h (3)	24 000 to 30 000 h
	12 000 h (4)	25 000 h
	1 year (5)	4 years
or brake	9 000 h	30 000 h
for TwinDiscs	5 years (6)	12 years
for opening rollers	3 years (6)	10 years
nd opening roller belts	3 years (7)	10 years
	SE 9 – 12/SC/SQ 9*  * rotor speeds above 130 000 rpm  or brake  for TwinDiscs  for opening rollers	SE 7/SE 8 18 000 h (3)  SE 9 - 12/SC/SQ 9* 21 500 h (3)  * rotor speeds above 130 000 rpm 21 500 h (3)  12 000 h (4)  1 year (5)  for TwinDiscs 5 years (6)  for opening rollers 3 years (6)

### Remarks:

(3)Information applies to 90% of the components according to standard for bearings.

TwinDiscs must be pressed on with the appropriate SUESSEN device.

No guarantee is given in case of consequential damages due to defective tangential belts.

Dirt deposits on rotor shafts are to be removed in time (this is particularly important when processing PAN fibres).

 $Formation \ of \ slight \ grooves \ in \ the \ Twin Disc \ tyre \ surface \ is \ not \ detrimental.$ 

(4) The guarantee is only valid for the use of rotors specified by SUESSEN with ceramic pin at the shaft end.

As a precaution, the grease cartridges should be replaced after 2 years.

- (5)No guarantee is given if fancy yarn equipment is used.
- (6)Information applies to 90% of the components according to standard for bearings. If maintenance and lubrication instructions are not observed, no guarantee can be given. SUESSEN offers appropriate lubricating devices.
- (7)Information applies to 90% of the components according to standard for bearings. If maintenance instructions are not observed, no guarantee can be given. Please take care that the roller surface is cleaned of any possible dirt.

